


# **Rails and Attachments Custom Configurations From Standard Components**



Aluminum Rigid Rail (ARR) for all position straight line applications (Page 2)



Bent Rigid Rail (BRR) & Ring Rails for circumferential applications (Page 4)



Aluminum Semi-Flex Rail (AFR) for large diameter applications down to a minimum radius of 15' (5 m) (Page 2)

B



Hi-Flex Rail (FMD) for various circumferential and irregular surface applications down to 30" (760 mm) radius (Page 2)

STEMS

Bug-O Systems offers rail for a variety of applications. Each type of rail requires a corresponding carriage and magnets or vacuum cups. Bug-O rail is lightweight and portable. When attached to the work with magnets or vacuum cups the rail can be used in any plane or position. The rail is pre-drilled for easy installation on a fixture. Choose the appropriate rail and attachments for your application.

G - O

Bug-O Systems is guided by honesty, integrity and ethics in service to our customers and in all we do.



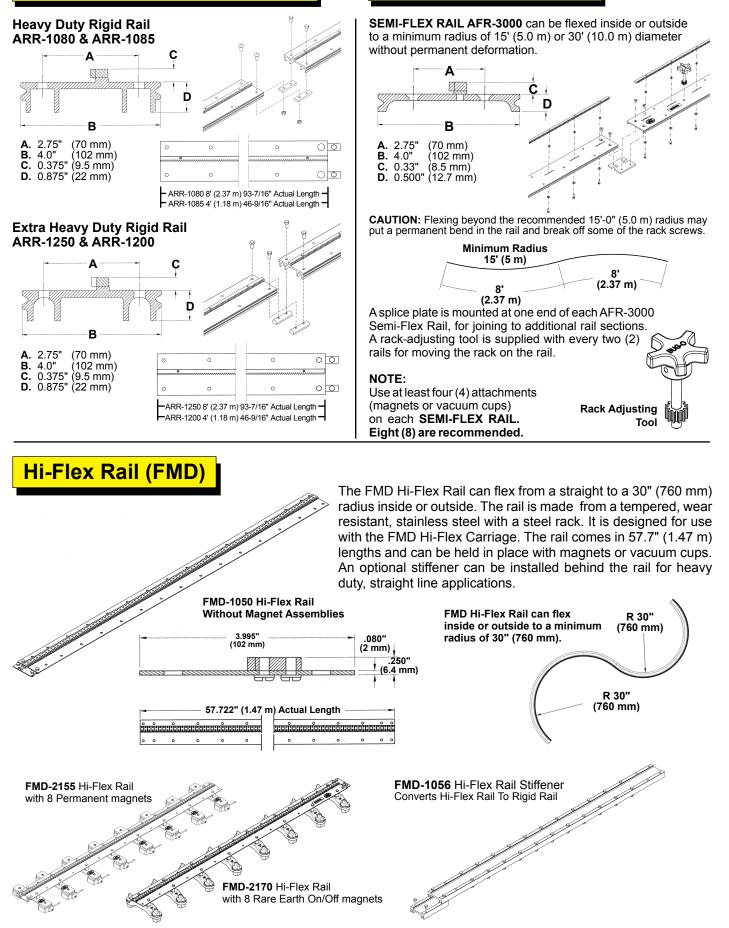
280 TECHNOLOGY DRIVE CANONSBURG, PENNSYLVANIA 15317-9564 PHONE: 412-331-1776 

A DIVISION OF WELD TOOLING CORPORATION

USA

CE

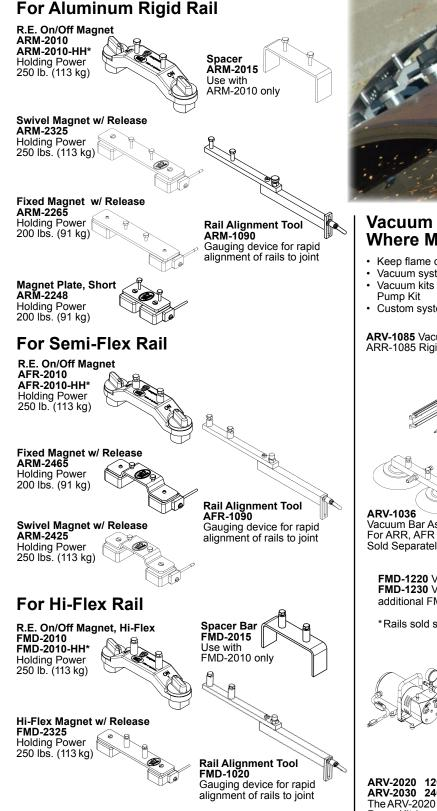
# Aluminum Rigid Rails (ARR)



Semi-Flex Rail (AFR)

# Magnets, Rail Alignment Tools and Vacuum Accessories

A Minimum of six (6) magnets or vacuums cups are required per rail for all out of position applications. Eight (8) are recommended.

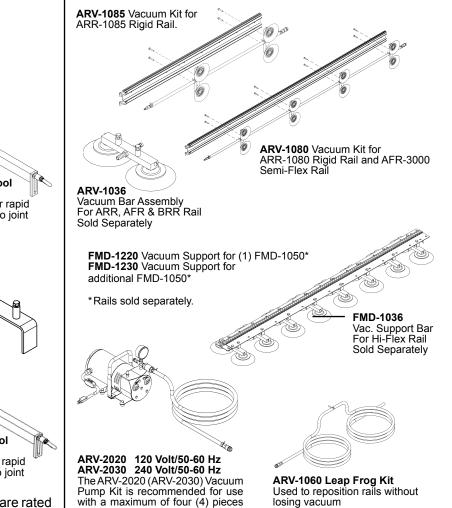


\*All **XXX-2010-HH** are "High Heat" models and are rated at 180°C (356°F) for high temperature applications.



### Vacuum Systems for Non-Ferrous Metals Where Magnets Will Not Hold

- Keep flame or arc at least 4" (100 mm) away from vacuum cups
- Vacuum systems can be used on material to 600° F (318° C)
- Vacuum kits require a source of vacuum which is provided by a Vacuum Pump Kit
- · Custom systems are required for Bent Rail



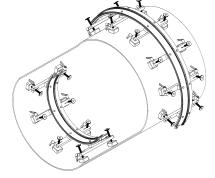
of rail, or sixteen (16) vacuum bars.

# Bent Rigid Rail (BRR)

BRR rail is used for circumferential applications. The rail can be ordered either as a complete ring or as individual sections.

When ordering, specify inside or outside work diameter, method of mounting (magnets, vacuum cups or bolts) and if a complete circle is required.

The mounting method will be taken into consideration to determine actual rail radius. On large work diameters individual sections of rail can "Leapfrog" around the vessel. Use at least four (4) magnets or vacuum cups on each piece of BRR-1180.



Pieces of Rail Needed to Form Complete Ring	Maximum Outside Diameter of Workpiece	Maximum Inside Diameter of Workpiece		
2 3 4 5 6 8 <b>0</b>	3'-11" (1.20 m) 6'-1" (1.85 m) 8'-2" (2.49 m) 10'-2" (3.10 m) 12'-5" (3.79 m) 16'-8" (5.08 m) 20'-11" (6.08 m)	4'-5" (1.35 m) 6'-7" (2.00 m) 8'-8" (2.64 m) 10'-8" (3.25 m) 12'-11" (3.94 m) 17'-2" (5.23 m) 21'-5" (6.23 m)		

Bent Rigid Rail BRR-1180 Α D В

Individual sections of Bent Rigid Rail - BRR-1180

## **Complete Ring Rail Assemblies**



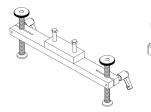
	Ring Rai	ls and Tu					
		Work Diameters		Ring Inside Diameter		Work	
	Part Number	Inches	MM	Inches	MM	Diameter	
(1)	BRR-1210-20	9-16	230-400	20	500		
(2)	BRR-1210-27	16-23	410-580	27	680		
(2) (3)	BRR-1210-34	23-30	590-760	34	860	Ring ID	
(4)	BRR-1210-41	30-37	770-940	41	1040		
(̀5)́	BRR-1210-48	37-44	950-1120	48	1220		

Ring Rails do not include attachments

# Magnets, Rail Alignment Tools and Vacuum Accessories

## Support Bars for BRR

A minimum of three (3) magnet plate or screw feet assemblies are required for each ring rail section.



Support Bar w/ Screw Feet ARM-2380

Also available as a

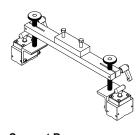
kit of three (3) ARM-2390

Also available as a kit of three (3) ARM-2490

Support Bar

w/ Magnets

ARM-2480

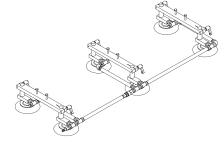


Support Bar w/ R.E. On/Off Magnets ARM-2580 4.5" (114.3 mm) of adjustment 3.5" (88.9 mm) of adjustment 3.5" (88.9 mm) of adjustment

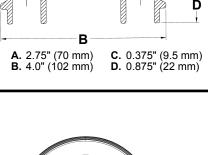
> Also available as a kit of three (3) ARM-2590

## Vacuum Supports for BRR

For BRR-1210-XX Ring Rail Assembly Vacuum Supports may be used instead of magnets to mount the Ring Rail on non-magnetic workpieces. Each Vacuum Support System requires a Vacuum Pump Kit for operation. Custom support systems are available.



ARV-1240-20	20" (500 mm) Dia.	Vacuum Support System
ARV-1240-27	27" (680 mm) Dia.	Vacuum Support System
ARV-1240-34	34" (860 mm) Dia.	Vacuum Support System
ARV-1240-41	41" (1040 mm) Dia.	Vacuum Support System
ARV-1240-48	48" (1220 mm) Dia.	Vacuum Support System



# Rapid Installation Rail

Bug-O Piper Steel Rail (PSR) & Bent Rigid Rail (BRR) are made to order, to fit specific diameters. They are designed for rapid installation and movement between weld locations. To insure proper fit, confirm exact work piece outside diameter when ordering.

#### **Features:**

- · Quick attach ring rail mounts quickly and easily to the pipe
- · Spacer bars adjust and center the ring to the pipe surface
- · Powerful latches lock the rail into position
- · Machine mounts quickly to the rail using standoffs and a split carriage
- For pipes with a minimum outside diameter of 16" (45.72 cm) or larger

#### PSR-2000-XX (Piper Steel Rail)

Flexible stainless steel 6" in width designed for specific pipe outside diameters. It is equipped with rigidly adjustable feet and latch assembly.



For Piper-Bug & Piper-Plus only



- · Fast setup
- Fast removal
- · Lightweight and easy to move from pipe to pipe
- Large surface area on spacer bars reduces marking of the pipe surface

#### BRR-3250-XX (Bent Rigid Rail)

Aluminum extrusion rolled to custom dimensions for specific pipe outside diameters. Utilizes hinge and locking clamps with spring loaded stand offs for quick removal and relocation.



For Universal Bug-O-Matic, MDS, Piper-Bug & Piper-Plus

#### (XX= Diameter specified by customer including coating if applicable)



**PSR-2000-XX** Piper Steel Rail Easily Installed on the workpiece for quick installation and removal



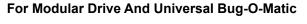
**BRR-3250-XX** Bent Rigid Rail Easily Installed on the workpiece for quick installation and removal

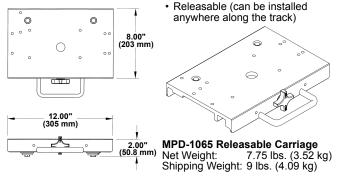


# Carriages

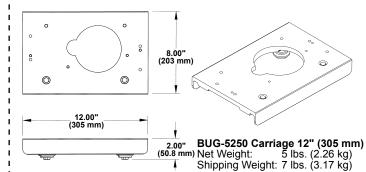
BUG-O carriages maximum load capacity is based on the number of carriage wheels. A carriage is capable of holding 25 lbs. per wheel.

## For Aluminum Rigid Rail



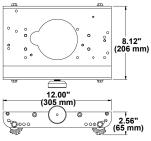


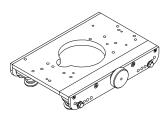
### For DC IV Drives



### For Bent Rigid Rail

- Mounts a DC IV Drive Unit, Modular Drive Unit and Universal Bug-O-Matic
- Releasable (can be installed anywhere along the track)
- Runs on straight or BRR Ring Rail





BUG-5910 Split Carriage Net Weight: 7 lbs. (3.17 kg) Shipping Weight: 8 lbs. (3.62 kg)

are split style and can be mounted or removed at any location on the rail.

						_
			Rails			
			ARR	AFR	BRR	
S	BUG-5250	*	Х	Х	N/A	
<mark>rriages</mark>	BUG-5910		Х	X	Х	
aç	MPD-1065		Х	X	Х	* These corriges
rri	BUG-5260		Х	Х	N/A	* These carriages are split style an
a	BUG-2790		Х	X	N/A	can be mounted
O	BUG-2785		Х	X	N/A	or removed at a
						location on the ra


BUG-5250 accepts: DC IV Drives

BUG-5910 accepts: DC IV, MDS & Universal Bug-O-Matic Drives

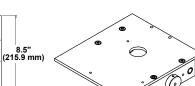
MPD-1065 accepts: MDS & Universal Bug-O-Matic Drives



MPD-1065 Releasable Carriage Mounted on Bug-O Aluminum Rigid Rail



FMD-1105 Drive Carriage Mounted on Bug-O Hi-Flex Rail



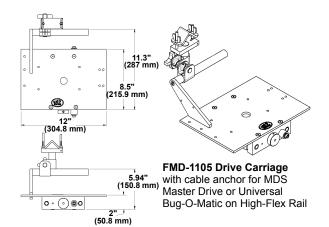
0 \_\_\_\_\_9.625" \_\_\_\_ (244.5 mm) 0.0 • O (50.ấ mm)

For Hi-Flex Rail

ø

0

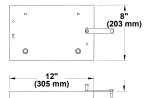
FMD-1150 Hi-Flex Carriage for DC-III Drive



# **Optional & Specialty Carriages**

BUG-O carriages maximum load capacity is based on the number of carriage wheels. A carriage is capable of holding 25 lbs. per wheel.

## **Carriages For ARR & AFR Rail**

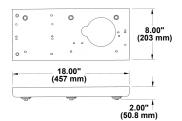


2" 1 (50.8 mm) BUG-2205 Carriage Trailer w/ Hitch

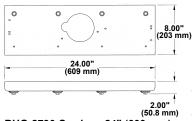









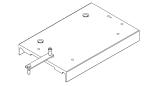
BUG-5260 Carriage 18" (457 mm) Net Weight: 6 lbs. (2.72 kg) Shipping Weight: 8 lbs. (3.62 kg) Net Weight:



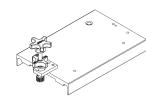
BUG-2790 Carriage 24" (609 mm) Net Weight: 11 lbs. (5 kg) Shipping Weight: 15 lbs. (6.80 kg)



BUG-2785 Carriage 36" (914 mm) Net Weight: 16.5 lbs. (7.50 kg) Shipping Weight: 23.0 lbs. (10.44 kg)



· Used to carry accessories, wire feeder, etc.



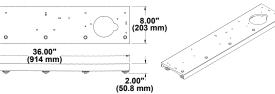
- · Knob is used manually to move the carriage along the track
- · Bottom knob locks carriage to a fixed rail position



· Longer deck to mount accessories, wire feeder, etc. · 6 carriage wheel assy

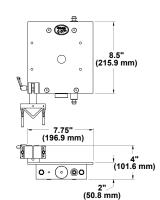


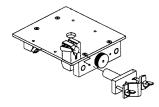
- Longer deck to mount accessories, wire feeder, etc.
- · 8 carriage wheel assy



Longer deck to mount accessories, wire feeder, etc. 10 carriage wheel assy.

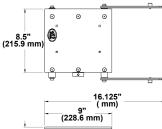
# **Carriages for FMD Rail**



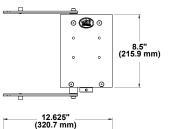


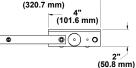
FMD-1100 Drive Carriage

· Used when oscillation is not required



**o** (•) 00 **e** 6 2" (50.8 mm)

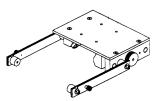




Ы


FMD-1090 Long Trailer For use w/ FMD-1100

Used to carry accessories, wire feeder, etc.



FMD-1095 Short Trailer For use w/ FMD-1100

· Used to carry accessories, wire feeder, etc.



BUG-2785 Carriage 36" (914 mm) mounted on Bug-O ARR Rail Used as part of a Dual Torch Beam Welding Gantry



#### **Cross Beam Assemblies**

BUG-1053 Splicing Plates are used Longitudinal rail sections are fabricated from rectangular steel tubing with ARR-1080 or ARR-1085 HD Rigid Rail mounted on each side. with the BUG-1040-1 and BUG-1040-2 Two (2) standard lengths are available and these sections can longitudinal rail sections. Order one splice be joined together to provide the length required. plate per joint. Vertical columns for BUG-1040-1 or **BUG-1040-1** 4' (1.18 m) long **BUG-1040-2** 8' (2.37 m) long BUG-1040-2 longitudinal rail sections are available in three lengths. Special lengths are available on request, contact sales office. BUG-1045-1 Vertical Column 20" (500 mm) BUG-1045-2 Vertical Column 40" (1000 mm) BUG-1045-3 Vertical Column 60" (1500 mm) BUG-1053 Splice Plate BUG-1040-1 20" (500 mm) **BUG-1096 Yoke Carriage** Rail BUG-1045-1 For use on BUG-1040-X Cross Beams Column

**Splicing Plates** 

For more information or to purchase Bug-O products, contact your local Bug-O distributor.



412-331-1776 www.bugo.com